

Musical Ability of Myself

- A paper is divided into two parts.
- Part 1: I am good at () because ().
- Part 2: I am not good at () because ().
- Remind students drawing pictures.

Posters



Writing




Study hard




Work hard




I am good at playing Xylphone, because I've played it for seven years.



I am not good at playing pianobecause I don't know how to play.

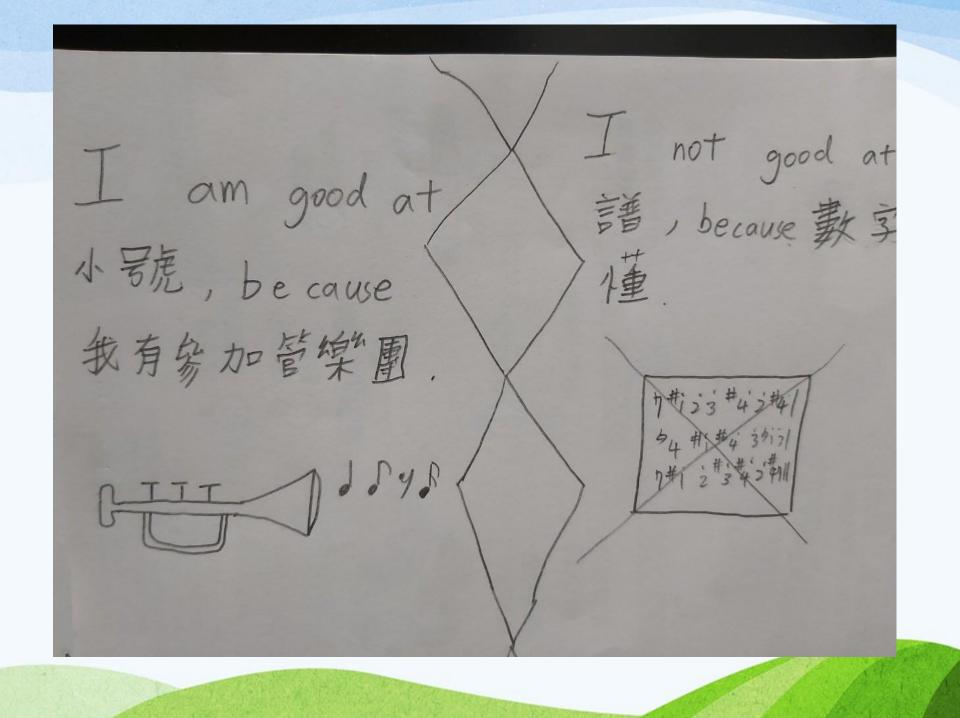


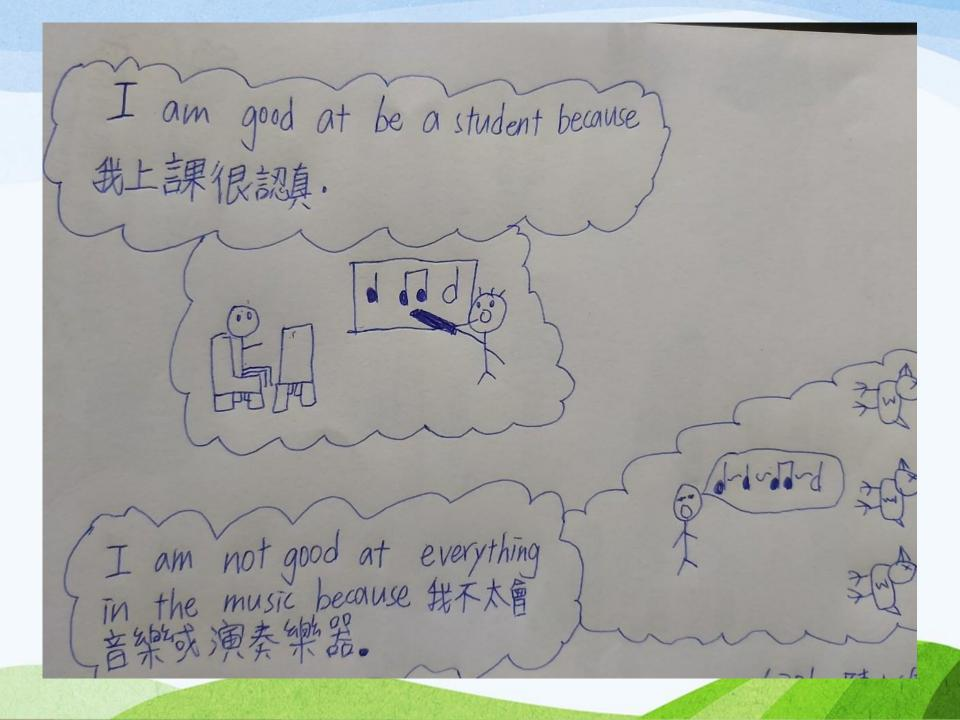
I am good at playing Xylphone, because I've played it for seven years.



I am not good at playing pianobecause I don't know how to play.



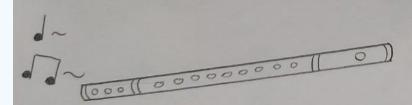


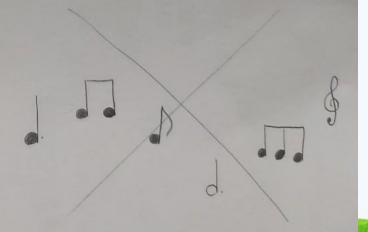


I am good at I am not good at music because I don't be a student. because I am learning like music. hard.

I am good at flute because I play it since third grade.

I am not good at singing because I don't like singing.





Teaching Reflection



1.At the beginning of a year, I ask students to introduce themselves of music ability. After the first class, I can understand the students' music learning needs.

2. This activity only takes 10 minutes. Students also listen to the Phantom of the Opera while they are writing. We make the most of our music class.